THE IMPACT OF HURRICANE MARIA ON CHILDREN IN PUERTO RICO

BACKGROUND

The Youth Development Institute commissioned Estudios Técnicos, Inc. (ETI) to collaborate in a Study about the impact of Hurricane María on Puerto Rico's children. The study seek to answer three main questions:

- 1.To what extent has the economic situation of families with children in Puerto Rico been impacted as a result of Hurricane María?
- 2.To what extent has the health of children in Puerto Rico has been impacted as a result of Hurricane María?
- 3.To what extent has children's education in Puerto Rico has been impacted as a result of Hurricane María?

METHODOLOGY

ype of survey

Personal survey at home, to households with minors under 18 years old Island-wide.

amble

Multistage probabilistic sample, stratified by region and income levels.

705 households

Margin of error for the total sample: ±3.7% at a confidence level of 95%.


Method

Interviews conducted by Estudios Técnicos Inc. fieldwork team., with CAPI systems, from July through September 2018.

n=705

RELEVANT FINDINGS

DAMAGES >>> 82.1% of households faced some type of damage





8.1%

of children at some point were separated from the other households members because of Hurricane María





To what extent the families' economic situation in Puerto Rico has been impacted as a result of Hurricane María?

SITUATIONS FACED AS A RESULT OF THE HURRICANE	Less than \$15,000	From \$15,000 to less than \$40,000	\$40,000 or more	Total sample
Loss of clothing and personal belongings	47.1%	24.0%	14.0%	35.9%
Loss of income at home	32.7%	31.9%	32.6%	30.9%
Reduction of working hours	21.9%	24.5%	23.3%	21.7%
Loss of employment	22.5%	21.1%	16.3%	20.4%
Loss of vehicle	13.2%	7.4%	2.3%	10.4%
Physical damages or to the health of the family	9.9%	7.4%	16.3%	9.2%
Loss of a pet	6.1%	4.9%	0.0%	5.1%
Family separation because of migration	3.8%	3.4%	0.0%	3.5%
Death of a home member	2.3%	1.0%	0.0%	1.6 %
Divorce, separation or abandonment	1.8%	0.5%	2.3%	1.4 %
Violence situation at home	0.9%	0.0%	2.3%	0.9% n=705

43.1% households confronted difficulties accessing food to supply daily meals



19.7% households confronted difficulties to supply daily meals to their children.





26.2% families that confronted a reduction in their income.

Socioeconomic condition of the households after Hurricane María

	Less than \$15,000	From \$15,000 to less than \$40,000	\$40,000 or more	Total
Worse	32.5%	32.8%	9.3%	30.6%
Same	53.2%	59.3%	72.1%	56.6%
Better	13.7%	7.4%	18.6%	11.8%

Difficulties with payments after Hurricane María...

		From \$15,000 to less	
	Less than \$15,000	than \$40,000	\$40,000 or more
Utilities (water and electricity)	40.4%	24.5%	20.9%
Groceries	38.0%	23.0%	16.3%
Telephone or mobile phone service	31.9%	18.6%	11.6%
Transportation expenses	28.1%	21.6%	20.9%
Clothing and personal belongings	23.7%	14.7%	2.3%
Mortgage or house rental	18.1%	15.7%	14.0%
School supplies	20.5%	9.8%	9.3%
Medicines	16.1%	9.3%	4.7%
Medical services	10.8%	7.8%	4.7%
Tuition and monthly payments for school or college	8.2%	6.4%	4.7%
Others	3.5%	1.0%	0.0%
Child care	2.6%	1.5%	0.0%

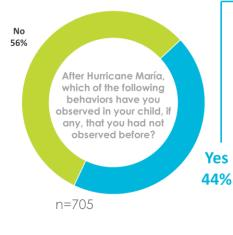
Note: The percentage includes those that answeres "All the times", "Most times" and "Sometimes".



thinks that it would be very likely or likely to move because of Hurricane María. Of those, 5 out of every 10, are considering moving to the USA.

To what extent has the health of children in Puerto Rico has been impacted as a result of Hurricane María?

Behaviour observed in children after Hurricane María




18.7% 16.0% Sadness, discouragement Disturbing memories related to the hurricane 15.2% 14.6% Nervousness Difficulty to concentrate 13.0% 11.5% Bad mood Excessive sense of alert 10.2% Lack of enthusiasm 9.4% 6.4% Loss of appetite 6.4% 5.2% Excessive tiredness Nightmares related to the hurricane 5.1% Loss of interest in activities that were his/her 4.7% 4.3% Depression Distancing from people 4.3% 0.6% Use of drugs or alcohol for the first time 0.4% Expressing suicide thoughts 0.4% 0.1% More frequent use of drugs or alcohol

31.8%

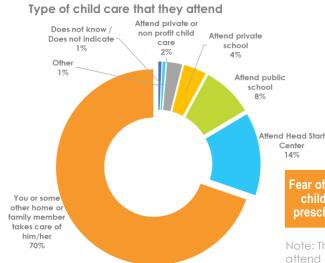
Households where at least one child has disabilities

Of those children who use medicines to treat their disabilities, almost 3 of every 10, faced difficulties accessing it, after the hurricane.



To what extent the children's education in Puerto Rico has been impacted as a result of Hurricane María?

Children younger than 5



92

Average number of days that children, 5 years or less, did not attend preschool

7.2% of children under five years old have exhibited different behavior at the child care place, related to Hurricane María.

Fear of attending child care or preschool 6.5%

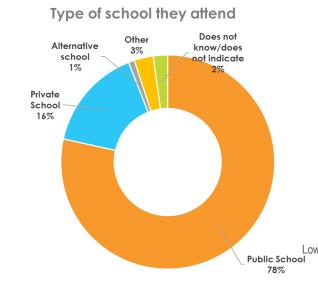
Concentration problems 2.2%

Lack of interest in attending child care or preschool 4.3%

Trauma associated to the hurricane 2.2%

Note: The numerical basis is the 46 homes with minors under age of five that attend a care institution.

Children 5 to 17 years old



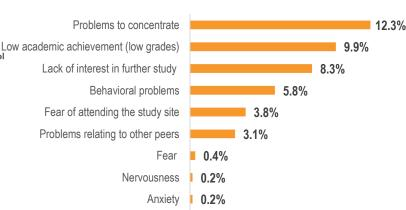
78

Average number of days that children 5-17 years old, did not attend an educational institution

28.2% percent of children were receiving special education services, before Hurricane María. Of those, 84.6% had an interruption in their services. 10.3% are still not receiving services.

23.0% of children from 5 to 17 years old have exhibited different behaviors regarding their educational institution, after Hurricane María.

Behavior observed in Children at school



Note: The numerical base is the 553 children from 5 to 17 years old.